HOUSINGS AND ACCESSORY PRODUCTS

Manifold Accessories

SAE PORT PLUGS

Available in Hex Head or Hex Socket Versions.



Hex Head O-Ring Boss Plug

Size	Part No.
SAE 2	6103102
SAE 4	6103104
SAE 6	6103106
SAE 8	6103108
SAE 10	6103110
SAE 12	6103112
SAE 16	6103116
SAE 20	6103120

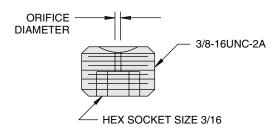


Hex Socket O-Ring Boss Plug

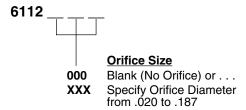
-	-
Size	Part No.
SAE 2	6103002
SAE 4	6103004
SAE 6	6103006
SAE 8	6103008
SAE 10	6103010
SAE 12	6103012
SAE 16	6103016
SAE 20	6103020

ORIFICE PLUGS

Made from a 3/16" hex socket plug, orifice plugs can be pre-drilled or ordered as blanks. Orifice diameters can range from .020" to .180".

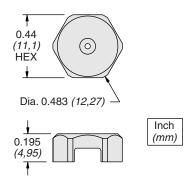


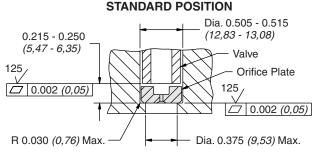




ORIFICE PLATES

Orifice Plates produce a higher restriction in one direction and a lower restriction in the other direction.





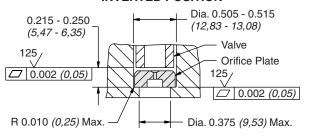
Flow is regulated from a hydraulic cylinder or motor, to the control valve



Orifice Plates

Orifice Dia.	Part No.
0.037 ±0.002	4500210
0.046 ±0.002	4500220
0.059 ±0.002	4500230
0.030 ±0.002	4531610
0.120 ±0.002	4531840
0.156 ±0.002	4531850
0.032 ±0.002	4536440

INVERTED POSITION



Flow is regulated from the control valve, to a hydraulic cylinder or motor

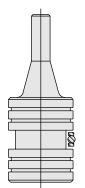




Manifold Accessories (cont'd)

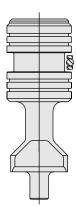
PILOT PISTONS

Pilot pistons can be successfully applied in aluminum housings if the designer and the fabricator prepare the bore correctly. Consult the factory for details.



Single Piston

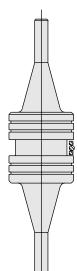
Size	Without Seals Part No.	With Seals Part No.
08	7013280	7013280S
10	7013200	7013200S
12	7013360	7013360S
16	7013170	7013170S



Heavy Duty Piston

Includes oil passage in nose for use with center-hole poppets.

Size	Without Seals Part No.	With Seals Part No.

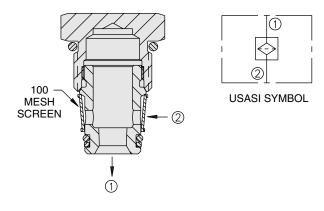


Double Piston

Size	Without Seals Part No.	With Seals Part No.
08	7013380	7013380S
10	7013300	7013300S
12	7013340	7013340S

SCREEN CARTRIDGES

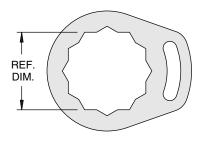
These 100-mesh screen cartridges are not recommended substitutes for hydraulic filters. However, they are good low-cost "rock catchers" for shielding control orifices, pilot lines, etc. Use SCxx cartridges for flow from port 2 to port 1 only.



Size	Model	Part No.
08	SC08-20-0-N-100	5290210
10	SC10-20-0-N-100	5291210

ADAPTER LOCK KITS

Lock kits can be used to help prevent valves from backing out of the cavity. Kits include adapter plate, lock washer and machine screw.



Valve Type	Ref. Dim.	Kit Part No.
MR10	1 in.	5399000
PD12	1¹/₄ in.	5960110
PD16	1 ¹ / ₂ in.	5960108
EP20 & PD42	1 ⁷ /8 in	5960109